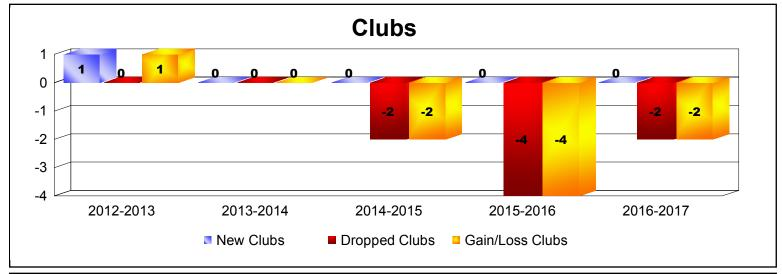
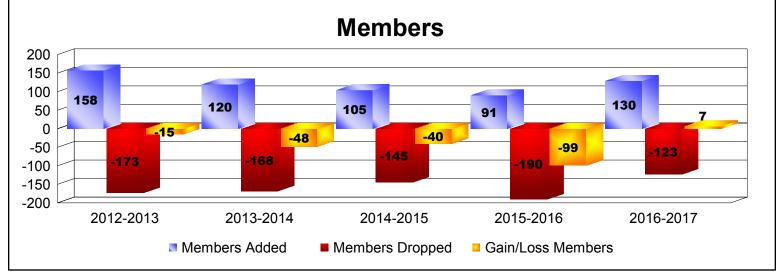
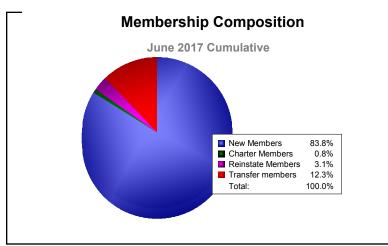
District 19 B

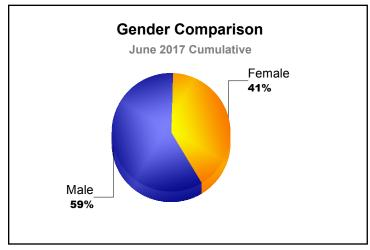
As of June 2017 Cumulative

Year	New Clubs	Dropped Clubs	Gain/ Loss Clubs	New Members	Charter Members	Reinstate Members	Transfer Members	Total Member Added	Total Members Dropped	Gain/ Loss Members
2012-2013	1	0	1	113	24	9	12	158	-173	-15
2013-2014	0	0	0	101	3	4	12	120	-168	-48
2014-2015	0	-2	-2	84	5	3	13	105	-145	-40
2015-2016	0	-4	-4	72	0	4	15	91	-190	-99
2016-2017	0	-2	-2	109	1	4	16	130	-123	7
Average	0	-2	-1	96	7	5	14	121	-160	-39









MBR0065 Page 1 of 1 7/21/2017 12:52:42PM